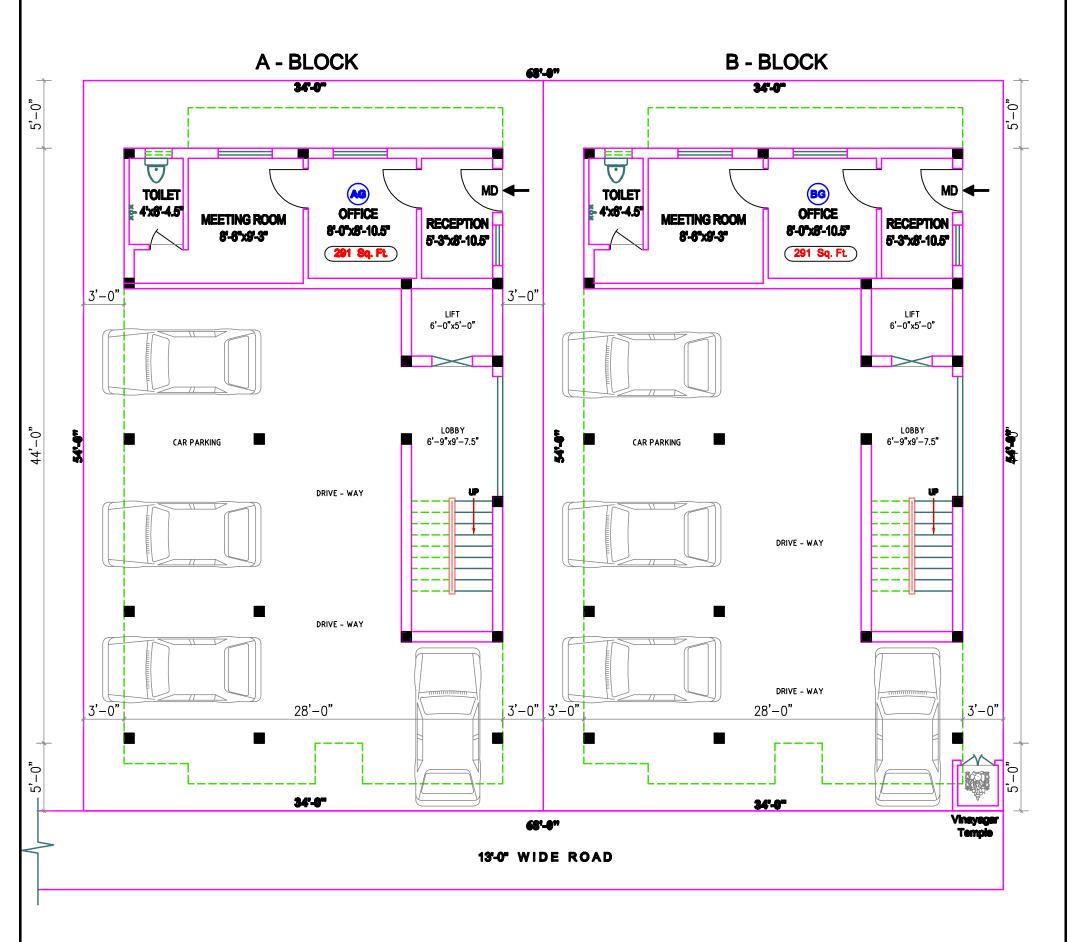




#### **PUSHPA GANAPATHY**



### GROUND FLOOR PLAN FOR A & B BLOCKS SCALE = 1": 7'-0"



Drawn by:

CADD INDIA

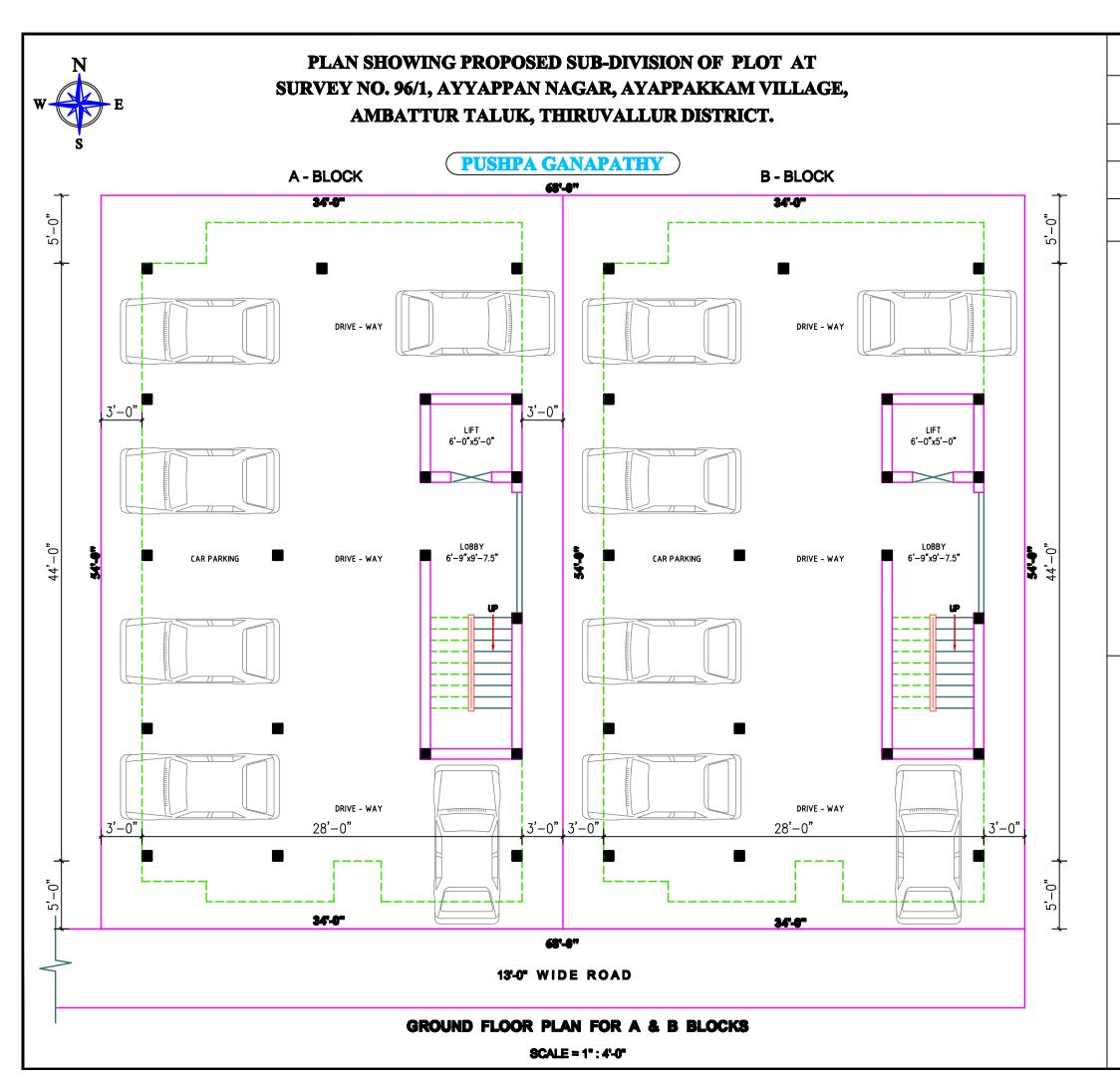
Chennai

03-08-2024

BLOCK A & B GROUND FLOOR

PLOT AREA = 1836.00 Sq. Ft. BUILT-UP AREA = 1232 Sq. Ft. AYYAPPAN NAGAR AYAPPAKKAM CHENNAI





AREA STATEMENT		
PLOT NO	AREA (Sq. Ft)	AREA (Sq. M)
A	1836.00	170.58
В	1836.00	170.58
TOTAL	3672.00	341.16

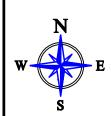
<b>GROUND FLOOR - A BLO</b>	
BUIT-UP AREA	1232 Sq. Ft.

GROUND FLOOF	R - B BLOCK
BUIT-UP AREA	1232 Sq. Ft.

#### **FIRST PART**

<b>GROUND FLOOP</b>	R - A BLOCK
BUIT-UP AREA	1232 Sq. Ft.

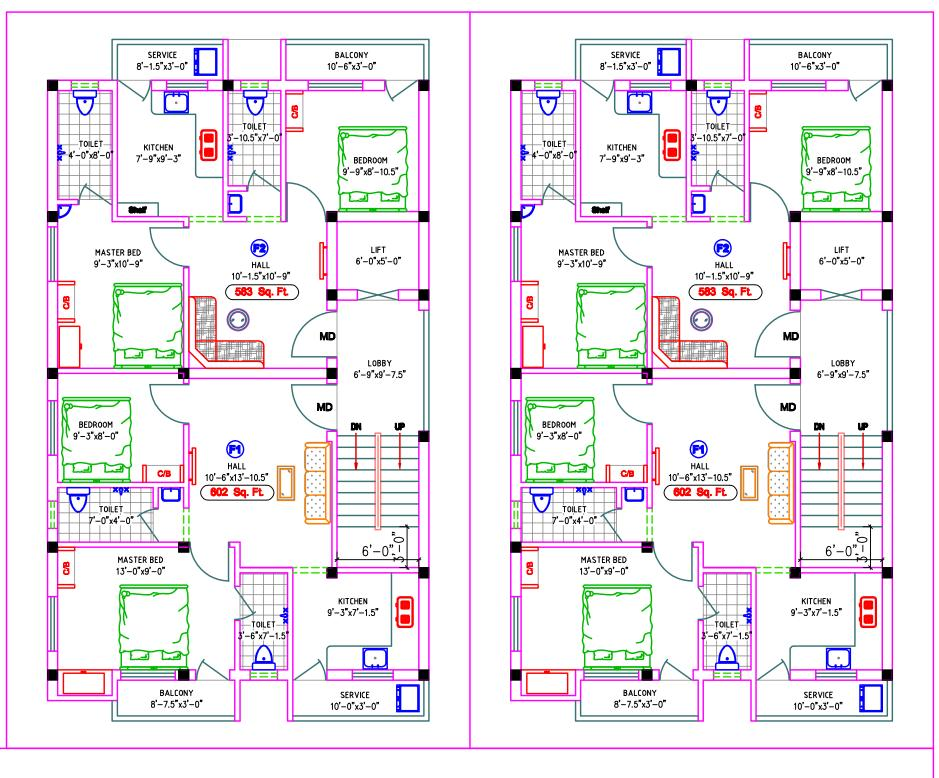
GROUND FLOOF	R - B BLOCK	
BUIT-UP AREA	1232 Sq. Ft.	



A - BLOCK

PUSHPA GANAPATHY

**B-BLOCK** 



AREA STATEMENT		
PLOT NO	AREA (Sq. Ft)	AREA (Sq. M)
A	1836.00	170.58
В	1836.00	170.58
TOTAL	3672.00	341.16

#### FIRST FLOOR Built-up Area (A & B BLOCK)

FLAT - F1	602 Sq. Ft.
FLAT - F2	583 Sq. Ft.

#### **FIRST PART**

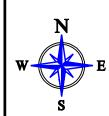
#### FIRST FLOOR Built-up Area (A & B BLOCK)

FLAT - F1	602 Sq. Ft.
FLAT - F2	583 Sq. Ft.

13'-0" WIDE ROAD

FIRST FLOOR PLAN FOR A & B BLOCKS

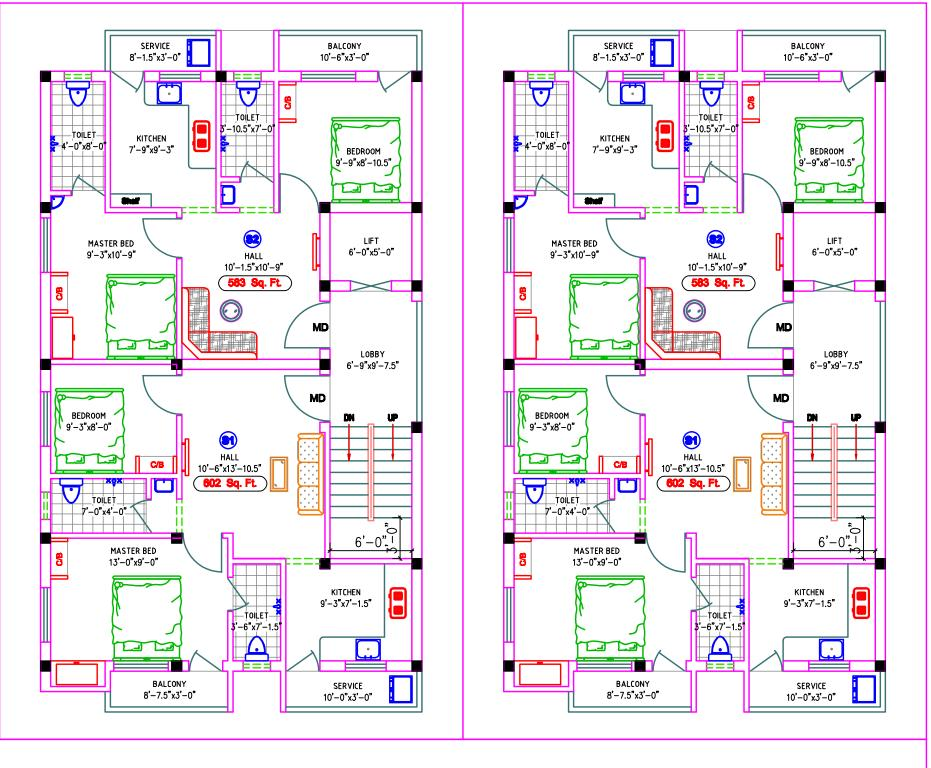
SCALE = 1": 4'-0"



A - BLOCK

PUSHPA GANAPATHY

**B-BLOCK** 



AREA STATEMENT		
PLOT NO	AREA (Sq. Ft)	AREA (Sq. M)
A	1836.00	170.58
В	1836.00	170.58
TOTAL	3672.00	341.16

#### SECOND FLOOR Built-up Area (A & B BLOCK)

FLAT - \$1	602 Sq. Ft.
FLAT - S2	583 Sq. Ft.

#### **FIRST PART**

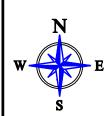
#### SECOND FLOOR Built-up Area (A & B BLOCK)

FLAT -	<b>S1</b>	602 Sq. Ft.
FLAT -	S2	583 Sq. Ft.

13'-0" WIDE ROAD

SECOND FLOOR PLAN FOR A & B BLOCKS

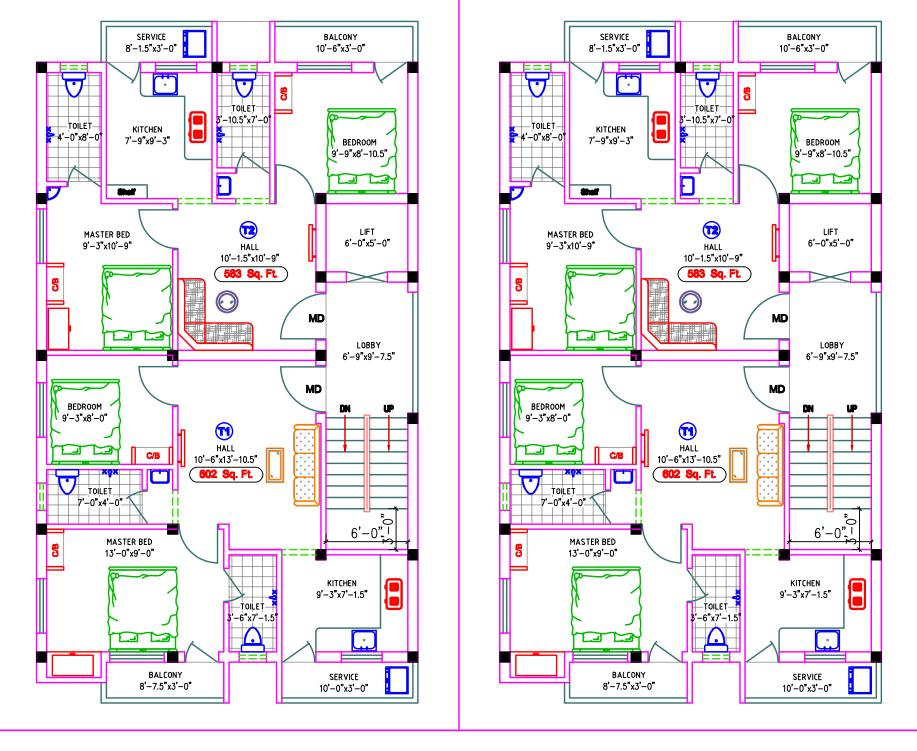
SCALE = 1": 4'-0"



A - BLOCK

PUSHPA GANAPATHY

B-BLOCK



13'-0" WIDE ROAD

THIRD FLOOR PLAN FOR A & B BLOCKS

SCALE = 1": 4'-0"

# AREA STATEMENT PLOT NO AREA (Sq. Ft) AREA (Sq. M) A 1836.00 170.58 B 1836.00 170.58 TOTAL 3672.00 341.16

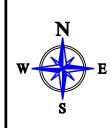
#### THIRD FLOOR Built-up Area (A & B BLOCK)

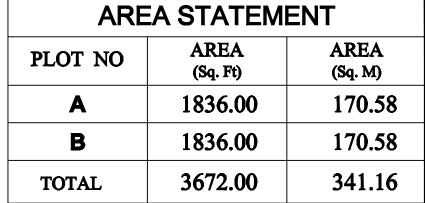
FLAT - T1	602 Sq. Ft.	
FLAT - T2	583 Sq. Ft.	


#### **FIRST PART**

#### THIRD FLOOR Built-up Area (A & B BLOCK)

FLAT - T1	602 Sq. Ft.
FLAT - T2	583 Sq. Ft.







TERRACE FLOOI	R - B BLOCK
HEAD ROOM AREA	202 Sq. Ft.

**HEAD ROOM AREA** 

202 Sq. Ft.

#### **FIRST PART**

TERRACE FLOOI	R - A BLOCK
HEAD ROOM AREA	202 Sq. Ft.

TERRACE FLOOI	R - B BLOCK
HEAD ROOM AREA	202 Sq. Ft.

A - BLOCK		B - BLOCK
OPEN TERRAGE	FT M/C ROOM	PEN TERRACE
	6'-0"	
28'-0"	13-0" WIDE ROAD	28'-0"

TERRACE FLOOR PLAN FOR A & B BLOCKS

SCALE = 1": 4'-0"